Tuchel - Simply clean!

Road sweepers Snow blades / Snow plows Vehicles







Dieter Beckmann (Managing Director)

Dear customer!

When you are satisfied with our products, when our machines facilitate your daily work, when we have entirely realized your requirements, then we've done a good job!

For the development of our products we focus on the input from our customers, pick up thoughts and ideas and orientate ourselves on what practicians suggest. Thus, we manufacture innovative machinery that doesn't only look brilliant, but which is of real benefit for the user, too.

Innovative power combined with high quality and a clear price-performance policy ensures product acceptance. Based on this main idea we've defined three cornerstones for our company's success:

Innovative solutions – In collaboration with our customers we develop solutions for everyday problems. Our engineers do also work outdoor, at the front line, not only on the computer!

Durable products – They form the measurable basis for customer satisfaction and give long-term confidence in the brand Tuchel. We find that in the end sophisticated products are the best publicity!

All-round service – For us that's giving detailed technical advice to the customers before selling a product, briefing and training and a well-organized spare parts service, even many years after purchase and sale.

Be inspired by our products! Benefit from the wide range of attachments and enlarge your equipment pool!

Challenge us!

Yours sincerely Your Dieter Beckmann

Table of Contents

TUCHEL-SWEEP

Road sweepers

SIMPLEX	04
КОМРАКТ	06
ECO	08
PLUS 590	10
PROFI 660	12
PROFI-CHAMP	14
PROFI-GIGANT	16
BIG	18
IDEAL	20
SOLO	22
Weed brush WB 750	24

TUCHEL-SNOW

Snow blades / Snow plows

L-SK	26
SK-K	28
SK-F	30
L-SF	32
SF	34
VARIO	36
Salt Spreader TS 120/200	38

TUCHEL-TRAC

Vehicles

40
44
46

Technical data sheet: A-frame / Three-point linkage	48
Technical data sheet: 3D-levelling / Hydraulic connectors	49
Technical data sheet: Brushes - Type overview	50
Contact	51

Cleanness is quite Simplex!

For small tractors, yard loaders, small wheel loaders, front mowers

TUCHEL-SUEEP SIMPLEX





The sweeper **SIMPLEX** has beendesigned for small municipal tractors, Front-mowers, yard loaders and small wheel loaders. In particular, The basic configuration of this sweeper includes optionally PTO-drive via PTO-shaft or hydraulic drive. The gearbox of the PTO-drive is adjustable, The PTO-shaft is included. The low weight of the **SIMPLEX** makes it the appropriate machine for front lifting-systems with a low lifting-capacity. The 100% PP full bristle brush (Ø 400 mm) guarantees high durability. You can use the SIM-PLEX for summer and winter service. Broom adjustment is done via spindle. The brand-named support-wheels are 180 x 50 mm, incl. parking stands. Whether simple sweeping or sweeping with hopper does not have to be dismounted.

Options

- Dirt collector, hydraulic tip, incl. PU-lip and 3rd support wheel
- Water-spray system with 12 V intermitting pump, switch board, 100 l water tank and rear 3-point linkage (Cat I/II) for the tank (H2O only for rear mounting.)
- Hydraulic angling (1 additional double-acting hydraulic drive circuit required)
- Hydraulic side brush, fully adjustable, for corner sweeping
- Splash guard for model without hopper, extra long, incl. protection flap
- Snow brush
- Extra colour shade

Technical data		120	135	150	dina
Working width (straight/angled)	cm	120/113	135/127	150/141	and non binding
Brush ø	mm	400	400	400	
Total width (straight/angled)	cm	138/140	153/154	168/168	vorage ore
Weight simple sweeping*	kg	118	123	129	
Weight incl. hopper*	kg	152	160	168	and woinshee
Fill capacity hopper	I	75	85	95	omonte
PTO angle degrees		+/- 12	+/- 12	+/- 12	Maserramonte

* incl. A-frame CAT communal

Hitch systems

- A-frame
- Three-point linkage
- Front mower hitch (direct mounting)
- Quick hitch for Tuchel-Trac TRIO
- Quick hitch for yard loaders, small wheel loaders or municipal vehicles incl. 3D floating systems.



3D Floating system

PTO-drive for 540 up to 2100 rpm

Broom adjustment via spindle

Simple sweeping

Cleanly "tucheled"!

KOMPAKT

TUCHEL-SWEEP

For small tractors, communal vehicles & small loaders!





The KOMPAKT PTO-sweeper has been developped in particular for your compact tractor or communal vehicle. 100% PP brush discs in honevcomb shape (ø 520 mm) stand for high durability! The KOMPAKT can be used for summer and winter services. The user-friendly adjusting-lever allows a smooth adjustment of the brush. The basic configuration of this sweeper includes optionally PTO-drive via PTO-shaft or hydraulic drive. Another item of basic equipment is the mechanical angling. Whether simple sweeping or sweeping with hopper, the hopper does not have to be dismounted.

Technical data	135	150	175
Working width (straight/angled) cm	135/127	150/141	175/165
Brush ø mm	520	520	520
Total width cm	156	171	196
Required oil flow. (at 160 bar) l/min.	25	25	25
Weight simple sweeping* kg	185	192	203
Weight incl. hopper* kg	234	244	259
Fill capacity I	130	145	170

incl. A-frame CAT communal

Options

- Large hopper incl. hydraulic tip, 3rd wheel and PU-lip (to avoid side-slip of stonelets)
- High-fill flap to increase fill-capactiy of hopper (+ 30% approx.)
- PTO-shaft
- Hydraulic drive
- Mixed brush (50% wire / 50% PP) or snow brush
- Water-spray system, incl. water-pump and 100 I tank (for rear-mounting via three-point linkage)
- Hydraulic angling (1 additional double-acting hydraulic drive circuit required)
- Hydraulic side brush, adjustable (for corner sweeping)
- 3rd support-wheel incl. heigh adjustment, for simple sweeping
- Splash guard for winter service
- Reinforced wheels ø 200 x 50 mm for hard work
- Road traffic equipment (prescribed to drive on public roads)
- Extra colour shade

Hitch systems

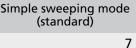
- A-frame / three-point linkage incl. pendulum compensation
- Attachment system for communal vehicles incl. pendulum compensation
- Attachment system for yard loaders/ small wheel loaders incl. levelling and pendulum compensation, incl. hydraulic drive and reinforced wheels



Side brush incl. speed adjustment

Double levelling incl. hydraulic angling

Adjusting-lever and parking stand



This road sweeper courts you!

For tractors, yard loaders & fork-lifts!

TUCHEL-SWEEP ECO





The **ECO** has primarily been made for costconscious farmers who want a first-quality road sweeper. Thanks to multiple working widths this road sweeper cannot only be attached to tractors, but also to yard loaders and small fork-lifts. A variety of hitch systems guarantees an optimum fitment to your carrier-vehicle. Basic equipment incl. brandnamed wheels with height adjustment, mechanical angling incl. shear-off bolts and a resistant PP-brush.

Technical data	150	180	230	260
Working width (straigt/angled) cm	150 / 141	180 / 169	230 / 216	260 / 244
Brush ø mm	520	520	520	520
Total width cm	185	215	260	290
Required oil flow (at 160 bar) l/min.	25-30	25-30	30-40	30-40
Weight simple sweeping* kg	194	205	225	237
Weight incl. hopper* kg	264	283	316	336
Fill capacity I	135	161	200	226

Options

- Hopper
- PU-lip on hopper as a protection against rabbles; is to avoid side-slip of stonelets
- Hydraulic tip
- 3rd support wheel for a regular bottom guidance
- Levelling
- Hydraulic angling (1 additional double-acting hydraulic drive circuit required)
- Reinforced wheels ø 200 x 50 mm for hard work
- PTO-drive via PTO-shaft
- Hydraulic side brush, adjustable (for corner sweeping)
- Extra colour shade

Hitch systems

- Three-point linkage incl. parking stand
- Yard loader / Front loader hitch with parallelogram and pendulum compensation incl. height indicator
- Fork-tines attachment incl. parallelogram and height indicator
- A-frame incl. pendulum adapter



Side brush and 3rd support-wheel

Hopper incl. PU-lip

Parallelogram

Levelling

A clear plus factor!

For tractors, yard loaders, communal vehicles & fork-lifts

TUCHEL-SWEEP PLUS





CE

This popular all-rounder really meets any requirements. Thanks to its variety of attachment systems and working widths the multi-purpose PLUS 590 will be almost appropriate for all types of carrier-vehicles. The broom of the PLUS 590 has been enlarged to 590 mm and is equipped with the unique 100% PP WaveLine mixture with CrownLock system, standing for high longevity and excellent sweeping results. The comfortable and easy approved broom adjusting-lever system guarantees optimal bottom guidance and the brand-new overrun control of the broom serves as a protection for the high-quality hydraulic components. Moreover, the entire series come with brandnamed wheels ø 250 x 50 mm and parking stands. On demand, the **PLUS 590** can be equipped with a dirt collector incl. hydraulic emptying (standard). Standard equipment likewise includes a sophisticated broom positioning that assures an even distance between broom and dirt collector in order to always achieve the best possible sweeping-angle. The "simple sweeping" function has been entirely re-engineered, so as to enable the user to either work with the dirt collector or to use the PLUS 590 for simple-sweeping without having to dismount the hopper.

Options

- Large hopper incl. PU-lip
- High-fill flap to increase fill capacity of hopper (+ 30% approx.)
- 3rd support-wheel for a regular bottom guidance
- Joint bearing (for three-point linkage / load relieving of 3rd wheel)
- Water-spray system to reduce dust, incl. 100 / 200 l tank and intermitting water-pump
- Levelling for a regular bottom guidance
- Hydraulic and adjustable side brush for corner sweeping (water-spray system on option)
- Internal hydraulic motor (protected against damage)
- Oil flow controller > 90 litres
- Hydraulic angling (1 additional double-acting hydraulic drive circuit required)
- Reinforced wheels ø 250 x 80 mm for hard work
- Road traffic equipment (prescribed to drive on public roads)

Technical data		135	150	180	
Working width (straight/angled)	cm	135/ 127	150/ 141	180/ 169	
Brush ø	mm	590	590	590	
Total width incl. motor* (external/internal)	cm	168/ 156	183/ 171	213/ 201	
Required oil flow (at 160 bar)	l/min.	30	30	30	
Weight simple sweeping	kg	264	274	294	
Weight incl. hopper*	kg	329	344	373	ģ
Fill capacity	I.	166	184	220	oindir
Technical data		200	230	260	l-uou pu
Technical data Working width (straight/angled)	cm	200 / 200/ 188	230 230/ 216	260 / 260/ 244	oprox. and non-l
	cm mm	200/	230/	260/	are approx. and non-l
 Working width (straight/angled) 		200/ 188	230/ 216	260/ 244	veights are approx. and non-l
Working width (straight/angled) Brush ø Total width incl. motor	mm	200/ 188 590 233/	230/ 216 590 263/	260/ 244 590 293/	and weights are approx. and non-l
Working width (straight/angled) Brush ø Total width incl. motor (external/internal)	mm cm	200/ 188 590 233/ 221	230/ 216 590 263/ 251	260/ 244 590 293/ 281	ents and weights are approx. and non-l
Working width (straight/angled) Brush ø Total width incl. motor (external/internal) Required oil flow (at 160 bar)	mm cm I/min.	200/ 188 590 233/ 221 40	230/ 216 590 263/ 251 40	260/ 244 590 293/ 281 50	Measurements and weights are approx. and non-binding

* incl. yard loader hitch-system or three-point linkage

Hitch systems

- Three-point linkage for tractors
- A-frame, height adjustable incl. pendulum adapter
- Yard loader / Front loader hitch with parallelogram and pendulum compensation incl. height indicator
- Fork-tines attachment incl. parallelogram and height indicator
- Attachment system for communal vehicles incl. pendulum adapter
- Quick-hitch system for wheel loaders, incl. 3-D levelling and height indicator (up to 0,5m³ bucket capacity)
- Attachment plate for Unimog DIN 76060, size 3 and 5, incl. lifting cylinder, levelling and pendulum compensation



Yard loader / Front loader attachment with parallelogram and pendulum compensation incl. height indicator

New levelling

The pro for "neat work"!

For wheel loaders, fork-lifts, tractors & Unimogs

TUCHEL-SWEEP PROFI 660





The **PROFI 660** is the new generation of the wellknown Tuchel sweeper machine series PROFI. Its brush diameter is of 660 mm and the standard brush is equipped with a 100% PP WaveLine mixture in honey comb shape with CrownLock system as well as with a parking stand to protect the bristles. Additionally, an internal motor is part of the standard equipment. As an option, you can equip this sweeper with an enlarged dirt collector and choose between sweeping with hopper or simple sweeping (without dismounting the hopper). The **PROFI 660** is also equipped with the special Tuchel adjusting-lever system incl. an optimized sweeping-angle, which guarantee that the brush rings keep an uniform distance to the dirt collector in the event of wear and tear. In addition, the built-in after-running controller for the main brush protects the high-quality hydraulic components. The 3D levelling, being particularly developed for the **PROFI 660**, includes now a larger pendulum adapter, in order to balance floor unevenness in an optimal way.

Options

- Large hopper incl. PU-lip, high-fill flap (+ 30 % fill capacity), hydraulic tip and 3rd support-wheel for an equal bottom guidance
- Oil flow controller (> 90 litres / > 130 litres)
- Hydraulic angling (1 additional double-acting hydraulic drive circuit required)
- Splash guard for model without hopper, extra long, incl. protection flap
- Water-spray system against dispersion of dust, incl. 200 I water tank and dry running protective pump
- Hydraulic and adjustable side brush for corner sweeping (water-spray system on option)
- Leaves deflector
- Scraping device
- Reinforced wheels ø 250 x 80 mm or CSE tyres Ø 306 x 116 mm, for hard work
- Road traffic equipment (prescribed to drive on public roads)
- Extra colour shade

Technical data	200	230	260	280	ing.
Working width (straight/angled) cm	200/ 188	230/ 216	260/ 244	280/ 260	non-binding.
Brush ø mm	660	660	660	660	and
Total width cm	223	253	283	299	approx.
Required oil flow (at 160 bar) l/min.	40	40	50	50	ghts are
Weight simple sweeping* kg	445	469	492	504	and wei
Weight incl. hopper* kg	575	610	644	661	ements
Fill capacity I	315	361	407	431	Measurements and weights

* incl. quick-hitch system

Hitch systems

- Quick-hitch for wheel-/telescopic loaders; 3D hitch system with roller floating tunnel, height indication and pendulum adapter
- Fork-tines attachment with quick-locking system; 3D hitch system with roller floating tunnel, height indication and pendulum adapter
- Attachment plate for Unimog DIN 76060, size 3 and 5, incl. lifting-cylinder, levelling and pendulum compensation
- A-frame or three-point linkage CAT I/II; 3D hitch system with roller floating tunnel, height indication and pendulum adapter



100 % PP-Beeline Mixed brush rings system

Roller floating tunnel with height indication and pendulum adapter

Adjusting-lever system with optimized sweepingangle



Side brush

The sweeping champion!

For

big wheel loaders, tractors & Unimogs

TUCHEL-SUEEP PROFI-CHAMP



TUCHEL



The new PROFI-CHAMP, with its internal hydraulic motor and the 750 mm broom, is due to the robust frame, the top-quality hydraulic components and the extra big wheels, suitable for even extreme applications. The standard brush is equipped with a 100% PP WaveLine mixture in honey-comb shape with CrownLock system. The special Tuchel adjusting-lever system with an optimized sweeping-angle ensures equal bottom guidance. In order to protect the hydraulic-components all technical details have been reworked and an after-running controller for the main brush has been integrated. The 3D levelling, being particularly developed for the **PROFI-CHAMP**, includes now a larger pendulum adapter, in order to balance floor unevenness in an optimal way. The PROFI-CHAMP can also be used for simple sweeping, without dismounting the hopper.

Options

- Large hopper incl. PU-lip, high-fill flap (+ 30% fill capacity), hydraulic tip and 3rd support-wheel for an equal bottom guidance
- Oil flow controller (> 90 litres / > 130 litres)
- Hydraulic angling (1 additional double-acting hydraulic drive circuit required)
- Water-spray system incl. 200 / 400 litres tank and water pump with intermission function and protection against dry run
- Hydraulic and adjustable side brush for corner sweeping (water-spray system on option)
- Hydraulic lifting and lowering for side brush
- Leaves deflector
- Scraper
- Road traffic equipment (prescribed to drive on public roads)
- Extra colour shade

Technical data		240	280	and non-binding
Working width (straight/angled)	cm	240/225	280/255	-uou p
Brush ø	mm	750	750	approx. an
Total width	cm	266	299	are app
Required oil flow (at 160 bar)	l/min.	56	56	iahts ar
Weight simple sweeping*	kg	722	762	Aeasurements and weights
Weight incl. hopper*	kg	904	957	nents a
Fill capacity*	I	480	550	asuren
				_e

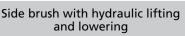
* incl. quick hitch for wheel loaders

Hitch systems

- Quick-hitch for wheel- / telescopic loaders;
 3D hitch system with roller floating tunnel, height indication and pendulum adapter
- Fork-tines attachment with quick-locking system; incl.
 3D hitch system with roller floating tunnel, height indication and pendulum adapter
- Attachment plate for unimog DIN 76060, size 3 and 5, incl. lifting-cylinder, levelling and pendulum compensation
- A-frame or three-point linkage CAT I/II; 3D hitch system with roller floating tunnel, height indication and pendulum adapter



Internal motor and optimized sweeping-angle



3D hitch system

With scraper

Our heavy-weight champion!

For big wheel loaders & tractors





TUCHEL

TUCHEL



CHEL-SWEEL

The **PROFI-GIGANT** road sweeper has been designed for the cleaning of extra large surfaces, such as airports, harbours, recycling companies, building-sites and industrial surfaces. With its very massive design it doesn't shy away from anything.

The hitch-pendulum joint protects the **PROFI-GIGANT** against overcharge by heavy carrier-vehicles and ensures an optimum bottom guidance. With its various working widths from 260 cm up to 350 cm and a brush diameter of 800 mm it cleans everything! The brush is driven by two strong, internal motors incl. oil flow controller. In order to facilitate brush adjustment, the machine has a special adjusting-lever system, which is to ensure that the brush wears down regularly.

The **PROFI-GIGANT** can be used with a hydraulic collector or for simple sweeping, without dismouting the collector (hydraulic lifting, with shut-off cock).

Technical data		260	290	320	350	- Iter
Working width (straight/angled)	cm	260/ 236	290/ 263	320/ 290	350/ 317	ومنامية موم المرمو
Brush ø	mm	800	800	800	800	
Total width	cm	295	325	355	385	
Required oil flow (at 160 bar)	l/min.	100	100	100	100	and states
Weight simple sweeping*	kg	1357	1399	1443	1486	مشماتة زمرين المستع
Weight incl. hopper*	kg	1864	1932	2002	2071	
Fill capacity	I	760	850	935	1025	Moor womonte

* incl. quick hitch for wheel loaders

Options

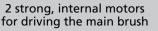
- Large hopper incl. PU-lip, high-fill flap, hydraulic tip (via 2 cylinders, incl. shut-off cock for simple sweeping) and integrated 3rd and 4th support-wheel
- Hydraulic angling via 2 cylinders (1 additional double-acting hydraulic drive circuit required)
- Water-spray system incl. 2 x 200 l tanks and intermitting pump for dust suppression
- Fully adjustable hydraulic side brush for corner sweeping, incl. speed regulation and shut-off cock
- Road traffic equipment (prescribed to drive on public roads)
- Extra colour shade

Hitch systems

- Quick-hitch for wheel-/ telescopic loaders with 3D levelling and height indication
- Three-point linkage CAT I/II incl. 3D levelling and height indicator



Ideal for terrain with rail traffic



3D levelling ensures excellent bottom guidance

Easy brush adjustment by adjusting-lever system

Our BIG will succeed!

For skid steer & wheel loaders

TUCHEL-SWEEP BIG



The **BIG** bucket sweeper has particularly been designed for your skid steer or wheel loader and is standard equipped with a quick-hitch system. The huge shovel allows you to pick up large amounts of sweepings.

This machine works totally different from ordinary road sweepers. The brush is mounted in front of the debris collector, which looks like a bucket. Advantage: the weight of the swept material comes close to the carrier-vehicle and ensures an excellent distribution of weight, which is very important, if you work with compact and skid steer loaders.

Since the mounting point has been kept low, a good visibility for the driver is guaranteed. The edge on the shovel allows you to push off solidi-fied sweepings. The resistant brush (100% PP, in honey-comb shape, Ø 600 mm) is easy to adjust and to exchange.

The **BIG** is driven by a strong hydraulic motor, incl. overload protection that is placed inside the shaft. Thus, it's well protected against any damage. A reinforcement kit makes your **BIG** the perfect machine for preparing hard standing (for instance for asphalt milling).

Options

- Reinforcement kit for continous operation: Anti-wear strip made from armour steel / screwunder knives in the bottom and on the side, double durability provided by simply turning the strip
- Mixed brush (50% PP / 50% wire)
- Fully adjustable hydraulic side brush (50% PP / 50% wire)
- Water-spray system with 100 / 200 l tank, incl. intermitting-pump and switch board for dust suppression
- Extra colour shade

Technical data	120	150	180	210 210
Working width cm	120	150	180	210
Brush ø mm	600	600	600	600
Total width cm	146	176	206	236
Required oil flow (at 160 bar) l/min.	25	40	40	50
Weight * kg	393	444	497	545
Weight incl. reinforcement kit* kg	445	505	567	624
Fill capacity I	300	375	450	525

* incl. Quick-hitch Bobcat

Hitch systems

- Quick-hitch adapter for wheel loaders
- Adapter for skid steer loaders (different from Bobcat system)



BIG incl. quick-hitch adapter for wheel loaders (optional)



Reinforcement kit for continuous operation





Fully adjustable hydraulic side brush (50% PP / 50% wire)

Sweeping without dusting!

For fork-lifts & wheel loaders

TUCHEL-SUEEP IDEAL 650



Jdeal 650



The **IDEAL** road sweeper is in particular determined for industry and construction. It finds application in open areas, car parks and on building sites. Due to its dust-proof enclosure the Ideal road sweeper is the perfect machine to clean your buildings. Its attachment system allows you to fit it easily to your fork-lift or wheel loader in no time at all. The very robust machine includes a debris collector with hydraulic tip and assures high durability.

The specific floating brush is the heart of the **IDEAL** sweeper. The special brush in V-shape sweeps both, sticky and fine dirt and thus ensures an excellent sweeping result. The internal hydraulic motor is protected against damage and three support-wheels are to follow the ground contours.

Technical data	130	150	180	210	
Working width cn	n 130	150	180	210	- -
Brush ø mm	650	650	650	650	
Required oil flow I/min	25	25	25	30	
Hydr. operating pressure ba	r 160	160	160	160].
Weight* kg	455	479	516	556].
Fill capacity	210	240	290	335	

* incl. hitch for fork tines

Options

- Water-spray system with 100 / 200 l tank and intermitting-pump for dust suppression
- Fully adjustable hydraulic side brush
- Heavy-duty wheels ø 250 x 80 mm for hard work
- Oil flow controller (> 90 litres)
- Road traffic equipment (prescribed to drive on public roads)
- Separate hydraulic aggregate incl. oil tank
- Extra colour shade

Hitch system with 3D levelling (standard)



Hopper incl. hydraulic tip (standard) Crank handle for adjusting the floating brush

Special V-brush for sticky and fine dirt

Hitch systems

- Fully floating hitch system (3D) for fork tines
- Combined fully floating hitch system (3D) for fork tines and wheeled loaders

Ready, Steady, Go Sweeping!

For fork-lifts, tractors & yard loaders

TUCHEL-SUEEP SOLO





Have you already done all your sweeping work? With our new push broom **SOLO** out of the TUCHEL-SWEEP product range we can offer you a powerful alternative to ordinary sweeping. Our **SOLO** push broom is suitable for agriculture, construction, industry, forestry, plant & garden centres, horse keeping, landscape works and zoos. It ensures fast, effective, efficient and reliable cleaning and is appropriate to sweep coarse material, such as grain, corn silage, gravel, bark mulch, woodchips etc.

Technical data	150	190	230	280
Working width cm	150	190	230	280
Depth cm	71	71	71	71
Brush rows pieces	11	11	11	11
Weight kg	110	133	156	185

Measurements and weights are approx. and non-binding.

Hitch systems

- Hitch for fork-tines
- Hitch system for shovels
- Three-point linkage
- Yard loader hitch



Shovel hitch system

Three-point adapter

Yard loader hitch

Brush rows

Effective weed removal!

For wheel loaders, tractors, yard loaders, fork-lifts, small communal vehicles & excavators up to 6 t





tuchili.con



The new hydraulically driven weed brush for wheel loaders, tractors, small communal vehicles and excavators allows you to remove any kind of weed, very easy and effortless, and free of chemicals.

The disc brush has a diameter of 750 mm and is equipped with flat wire bunches, so that even stubborn dirt is no longer an obstacle.

To ensure removal even in edge areas, the weed brush is equipped with a mechnical lateral displacement.

Through manually adjusting the tilt angle, you can achieve the highest possible scratch effect.

Part of the basic equipment is also an adjustable rubber protection cloth which prevents stones and debris flying around uncontrollably.

Technical data		and non-binding.
Disc brush ø mm	750	-uou pu
Brush type	Flat wire bunches	approx. ar
Direction of rotation	right / left	
Motor	Danfoss OMS HydrMotor	and weights are
Required oil flow	20 l / min at 180 bar	s and w
Lateral displacement (not for excavators)	Mechanical by 450 mm	Measurements
Rubber protection cloth	Included	Measur

Options

- Rope wire bunches, plastic covered, screwable
- Hydr. inclination adjustment of the brush (1 additional double-acting control circuit necessary)
- Hydr. lateral displacement by 450 mm (1 additional double-acting control circuit necessary)
- Guide wheel / support wheel Ø 200 x 50 mm (for < 0,4 m³ bucket capacity)
- Extra strong castor for guide wheel Ø 250 x 80 mm (for > 0,4 m³ bucket capacity)
- Throttle valve for speed regulation
- Electro-magnetic switching 12 V, for vehicles with only <u>one</u> double-acting hydraulic control circuit
- Electro-magnetic switching 12 V, for vehicles with two double-acting hydraulic control circuits
- Extra colour shade
- Hydro Drive for vehicles without sufficient oil capacityfor (oil tank with approx 55 liters volume)

Hitch systems

- Quick-hitch MS01 / MS03 for mini excavators with max. operating weight up to 6 t
- Three-point linkage CAT I / II
- A-frame CAT Communal / 0 / I
- Yard loader attachment system
- Wheel loader attachment system (up to 0,8 m³ bucket capacity)
- Attachment system for communal vehicles
- Attachment system for fork-lifts





Height adjustable support wheel Plastic covered rope wire bunches



Telescopic, with hydr. inclination adjustment



Hydro Drive

Quickly free of snow...

For small tractors, yard loaders & fork-lifts

TUCHEL-SNOU L-SK





Thanks to its various hitch-systems the **L-SK** snow blade can be easily attached to small tractors, yard loaders and fork-lifts and is even appropriate for the Tuchel-Trac. Standard equipment includes spring flap segments, PU-lip (polyurethane), mechanical angling and height adjustable skids.

Options	
---------	--

- Hydraulic angling (1 double-acting hydraulic drive circuit required)
- Levelling
- Wheels (ø 150 x 50 mm)
- Road traffic equipment (warning flags & -holders, side-marker lamps LED)
- Extra colour shade

Technical data		125	155	185
Total width	cm	125	155	185
Clearing width (in straight / angled positior	n) cm	125/ 107	155/ 133	185/ 160
Weight*	kg	84	97	110
Height	cm		50	
Angling	degrees	up to 30		
* without hitch system				

Hitch systems

- Three-point linkage
- A-frame
- Yard loader hitch incl. levelling and pendulum compensation system
- Fork-tines attachment

The main features at a glance:

- Interceptors on both sides included in standard equipment
- Spring flap segments (anti-icing)
- Optimum angle of inclination of the clearing lip, for perfect snow clearing
- Edge bending (side and top) ensures high stability of the snow blade
- Wheels instead of skids on option



Spring flap segments (anti-icing)

Skids (wheels on option)

Hydraulic angling

The little snow master!

For small tractors, yard loaders, wheel loaders, fork-lifts & communal vehicles

TUCHEL-SOU SK-K



The stiff snow blade **SK-K** incl. PU-lip (polyurethane), or also available with steel lip, is appropriate in particular for clearing snow in the communal sector. The overrun protection makes the plough fold automatically, if it hits a barricade and thus protects it against any damage. Various working widths and hitch systems ensure an excellent adaptation to your carrier-vehicle. This makes the SK-K particularly suitable for clearing foot and cycle paths, narrow roads or small car parks. Infinitely height adjustable wheels are standard equipment and avoid scraping on road carpets.

- Hydraulic angling (1 double-acting hydraulic drive circuit required; on demand incl. pressure limit valve)
- Extra strong, reinforced wheels (ø 200 x 50 mm) for hard work
- Road traffic equipment (warning flags & -holders, side-marker lamps LED)
- Extra colour shade

Technical data	150	180	200	225	
Total width cm	150	180	200	225	
Clearing width (in straight & angled position) CM	150/ 132	180/ 159	200/ 176	225/ 198	
Weight* kg	186	213	223	235	
Height cm		7	0		
Angling degrees	up to 30				
* without hitch system					

Hitch systems

- Three-point linkage
- A-frame
- Attachment plate for communal vehicles
- Fork-tines attachment
- Yard loader-/ wheel loader hitch incl. levelling (for small wheel loaders)

The main features at a glance:

- Interceptors on both sides included in standard equipment
- Optimum angle of inclination of the clearing lip, for perfect snow clearing
- Edge bending (side and top) ensures high stability • of the snow blade



Stable wheels

Edge bending (side and top)

Yard loader hitch incl. levelling

A pro with spring flap segments!

For small tractors, yard loaders, wheel loaders, fork-lifts & communal vehicles

TUCHEL-SOU SK-F



Standard equipment of the SK-F snow blade incl. anti-icing spring flap segments, PU-coated lip (polyurethane), mechanical angling and infinitely height adjustable wheels. On option, Tuchel offers a highly wear resistant communalas well as a steel lip. The optimum angle of inclination ensures perfect and easy snow clearing. Edge bending (side and top) makes the SK-F even stronger and much more stable. Various width and hitch systems allow many application possibilities on small tractors as well as yard loaders, fork-lifts and small communal vehicles. Interceptors (right/left) protect the machine against damage.

Options

- Hydraulic angling (1 double-acting hydraulic drive circuit required; on demand incl. pressure limit valve)
- Extra strong, reinforced wheels (ø 200 x 50 mm) for hard work
- Road traffic equipment (warning flags & -holders, side-marker lamps LED)
- Extra colour shade

Technical data	150	180	200	225	
Total width cm	150	180	200	225	
Clearing width (in straight & angled position) CM	150/ 132	180/ 154	200/ 176	225/ 198	
Weight* kg	205	225	240	255	
Height cm	70				
Angling degrees	up to 30				
* without hitch system					

Hitch systems

- Three-point linkage
- A-frame
- Attachment plate for communal vehicles
- Fork-tines attachment
- Yard loader-/ wheel loader hitch incl. levelling (for small wheel loaders)

The main features at a glance:

- Interceptors on both sides included in standard equipment
- Spring flap segments (anti-icing)
- Optimum angle of inclination of the clearing lip, for perfect snow clearing
- Edge bending (side and top) ensures high stability of the snow blade



Infinitely height adjustable wheels

Three-point attachment

Spring flap segments (anti-icing)

Edge bending (side and top)

A winter fairy tale!

For wheel- & telescopic loaders, tractors, fork-lifts & Unimogs

TUCHEL-SOU L-SF





...because the new L-SF helps you to clear snow from any surface effectively and easily. Standard equipment of the L-SF includes polyurethane coated spring segments. Moreover, Tuchel has optimised the angle of inclination to achieve a maximum possible quiet running of the snow blade. The antifreezing spring segments allow a time-saving snow clearance, since there is no need of bothersome de-icing any longer. Reinforced protection caps on the right and left serve as a protection against shocks, to preserve the snow blade, if it encounters a badly visible obstacle under the snow cover. Basic equipment: mechanical angling towards the right and the left and very strong reinforced wheels avoid marks and scratches on the surfaces to be cleared.

Options

- Hydraulic angling (1 double-acting hydraulic drive circuit required); on demand incl. pressure limiting valve
- Levelling
- Extra strong wheels (250 x 80 mm) for hard work
- Plastic snow-guide cloth (for a good visibility for the driver)
- Road traffic equipment (flags,-holders, side-marker lights)
- Highly-resistant rubber lip w/corundum inlay for excellent sliding and long durability
- Extra colour shade

200	225	250	275	300	
210/ 181	235/ 203	260/ 224	285/ 245	310/ 267	
200/ 173	225/ 194	250/ 215	275/ 237	300/ 258	
367	392	417	437	462	
82	82	82	82	82	
	up to 30				
	210/ 181 200/ 173 367	210/ 181 235/ 203 200/ 173 225/ 194 367 392 82 82	210/ 181 235/ 203 260/ 224 200/ 173 225/ 194 250/ 215 367 392 417 82 82 82	210/ 181 235/ 203 260/ 224 285/ 245 200/ 173 225/ 194 250/ 215 275/ 237 367 392 417 437 82 82 82 82	

out hitch system

Hitch systems

- Fully floatingwheel-/ telescopic loader hitch incl. height indicators
- Three-point linkage (stiff attachment or fully floating incl. height indicators)
- A-frame (stiff attachment or fully floating incl. height indicators)
- Attachment plate for Unimog, size 3/5 incl. lifting-cylinder and levelling for an optimum quide down to the ground floor
- Fork-tines attachment



Height indicators

PU coated (standard) anti-icing spring flap segments Parking stand

Infinitely height adjustable wheels Various hitch systems available

Aea

The King of snow!

TUCHEL-SNOW

For wheel- / telescopic loaders, tractors, fork-lifts & communal vehicles

<image>

SF



34

Standard equipment of the SF snow blade includes spring flap segments, which assure a guick clearing of snow. The integrated protection system prevents the snow blade, if it strikes a barrier under the snow cover. As requested, the SF can be equipped with a PU-lip (polyurethane), a highly resistant communal lip, which guarantees long durability and excellent sliding qualities, or with a steel lip. Height adjustment of the clearing lip is done by the wheels. Heavy-duty wheels, in order to avoid marks on road surfaces, are available on option.

Options

- Hydraulic angling (1 double-acting hydraulic drive circuit required; on demand incl. pressure limit valve)
- Pressure retention valve
- Skids
- CSE-wheels (heavy-duty) ø 306 x 116 mm
- Snow-quide cloth (for a good visibility for the driver)
- Road traffic equipment (warning flags & -holders, side-marker lamps LED)
- Extra colour shade

Technical data	250	275	300	325	350
Total width cm	250	275	300	325	350
Clearing width (in straight & angled position) CM	250/ 215	275/ 237	300/ 258	325/ 280	350/ 301
Weight* kg	467	497	522	547	572
Height cm	108				
Angling degrees	up to 30				
* without hitch system					

Hitch systems

- Three-point linkage
- A-frame
- Attachment plate incl. lifting-device
- Fork-tines attachment
- Wheel loader/ telescopic loader hitch

- Interceptors on both sides included in standard equipment
- Spring flap segments (anti-icing)
- Optimum angle of inclination of the clearing lip, for perfect snow clearing
- Edge bending (side and top) ensures high stability of the snow blade
- Reinforced pivoting-cylinders



Highly wear-resistant communal lip

Hitch systems for various carrier-vehicles available Infinitely height adjustable wheels



Heavy-duty wheel

That runs like clockwork!

For small tractors, Unimogs & fork-lifts







The **VARIO** snow plow is the ideal machine for a flexible clearing of snow. Hydraulic angling, secured by nitrogen bubbles, allows to use the two-part snow plow in V-, Y- and straight position. The PU-coated (polyurethane) spring flap segments provide security and protect the machine against damage. Infinitely height adjustable wheels assure clearing without leaving any marks on road surfaces. Various hitch systems allow a perfect attachment onto your carrier-vehicle.

Options

- Electro-magnetic switch for carrier-vehicles with one double-acting hydraulic drive circuit, only
- Levelling
- Skids
- Extra strong wheels (200 x 80 mm, steel-welded from 260 cm ø 306 x 116 mm)
- Road traffic equipment (warning flags & -holders, side-marker lamps LED)
- Extra colour shade

Technical data	150	180	210	260	320	370
Clearing width in straight position cm	150	179	218	268	318	368
Clearing width in V-shape cm	135	161	199	226	273	281
Clearing width in Y-shape cm	135	160	193	222	257	320
Plow height middle/side cm	64/ 73	64/ 73	77/ 91	77/ 93	77/ 96	83/ 97
Angling rear/front degrees	28/ 27	28/ 27	26/ 28	34/ 34	32 /36	41/ 30
Weight* kg	254	278	362	435	518	598

* without hitch system, incl. PU-lip and pivoting part (levelling)

Hitch systems

- Three-point linkage
- A-frame
- Attachment plate incl. lifting-device
- Fork-tines attachment
- Yard loader-/wheel loader hitch incl. levelling (for small wheel loaders)

The main features at a glance:

- Interceptors on both sides included in standard equipment
- Spring flap segments (anti-icing)
- Optimum angle of inclination of the clearing lip, for perfect snow clearing
- Edge bending (side and top) ensures high stability of the snow plow
- Besides the PU-lip (polyurethane) a highly wear resistant lip incl. corundum inlay is also available



Spring flap segments (anti-icing)

Hydraulic angling of the folding wings

Interceptors

VARIO incl. road traffic equipment (flags and lights)

The ice is broken!

TUCHEL-SNOW

Salt spreader TS 120 / 200

For wheel loaders & tractors





TUCH

TUC

The two salt spreaders TS 120 and 200 have reservoirs with a capacity of 120 or 200 litres and can be attached in a few simple steps. Driven by a strong geared motor, the spreader can dispense up to 6 m (depending on the material). The speed of the disperser can be adjusted comfortably and easily in the driver's cab.

The desired output quantity is additionally adjusted by means of a dosing slider electrically via the control unit. Clearly defined spreading tables provide the necessary information, to achieve a uniform spread pattern, according to the location and material.

The newly developed agitator inside the container prevents bridging. Moreover, all components in contact with salt are made of high quality V4A stainless steel (chromium-nickel steel with molybdenum additive), in order to protect the TS 120/ 200 against corrosion.

Benefit from our all-round carefree package: sweeper or snow blade in combination with the new salt spreader TS 120/200. Everything from one source - from Tuchel, the manufacturer with many years of know-how in snow clearing!

Technical data	120	200	0
Filling capacity	120	200	Jhts are J.
Voltage Vol	t 12	12	nd weights binding.
Width cr	n 67	67	non-
Height cr	n 105	131	Measuremer approx. and
Weight* k	50	59	Measur

* without hitch

Options

- 24 Volt (voltage transformer)
- Extra colour shade
- Lighting unit

Hitch systems

- Tow bar hitch, foldable
- Three-point linkage
- A-frame



Agitator

Control unit

Residual draining

Disperser

The versatile all-rounder!

For agriculture, ground maintenance, horse farms...

TUCHEL-TRAC® TRIO





Are your looking for a powerful, manoevrable and professional working tool that is quickly ready for use?

It's versatility makes the **Tuchel-Trac TRIO** a reliable helper in order to minimize hard physical work in agriculture, parks and landscaping, local authorities or in the building-industry. The compact design allows an entire overview from the driver's seat and shortway tool changes.

The all-wheel drive, the rear-steering shaft and the hydraulic steering characterise our three-wheeler. You can put the **Tuchel-Trac TRIO** to excellent work in different terrain and very tight spaces. Two doubleacting hydraulic drive circuits ensure a fast and efficient work performance. The control levers of the working hydraulics are located conveniently directly beside the adjustable seat. A completely swivelling plastic engine cover gives easy access to the components for maintenance and service. With the **Tuchel-Trac TRIO**, you own an easy-to-operate, powerful vehicle.

Options

- Lawn tyres
- Rear weights
- Tow bar
- Rollover bar
- All-weather roof
- Working lights
- Engine pre-heater

Technical data		2 cylinder
Engine	kW (HP)	10,3 (14) at 3200 rpm
Hydraulic power	l/min	25 at 3200 rpm
Tank capacity (hydraulics)	I	65
Total width / turning radiu	ıs cm	92 / 146 (183)
Weight	kg	642 (operationally)

Technical data		3 cylinder
Engine	kW (HP)	14,9 (20) at 3600 rpm
Hydraulic power	l/min	25 at 3200 rpm
Tank capacity (hydraulics)	I	65
Total width / turning radiu	ıs cm	92 / 146 (183)
Weight	kg	680 (operationally)

Measurements and weights are approx. and non-binding.

Equipment:

- Kubota diesel engine 14 HP (2 cylinder) or 20 HP (3 cylinder)
- All-wheel (hydraulic drive)
- Two driving speeds
- Hydraulic steering
- Two double-acting drive circuits, one pressureless return
- Quick-hitch system



TT-Trio with snow blade

Weed brush

Fits through most doorways

Economic working

Attachment tools - in the barn and stall.

TUCHEL-TRAC®

Your advantages for stable maintenance:

- No more hard manual labour
- Time savings by the use of bedding spreader, manure scraper and / or food turner
- Clean, healthy cows on bedded rubber mats/deep-cubicle stalls (fewer udder infections)
- Saving of bedding material by appropriate dosage (chopped straw, sawdust, ground straw, lime-straw mixture)
- Always clean slatted floors by use of the manure scraper (fewer claw diseases)
- Sraping on slatted floors and sweeping high-bed cubicle stalls in just one go
- Driving on slatted floors with low load rating
- Mixing the fodder and pushing it towards the trough improves fodder ingestion of the cows
- Always a clean feed table

Number 1 in the domain of cow comfort: Cleaning of high-bed and deep-bed cubicles / slatted floors, bedding of straw and lime - all in just one operation!

Bedding tool "E" incl. agitator (automatic fill)

- Basic container: 450 litres, optional container extensions +170 l / +375 l
- Slurry scraper: working width 1450 mm
- Side brush ø 750 or 850 mm, 100 % PP, hydraulic adjustment by hydr. cylinder incl. tilting-device
- Infinitely variable speed of the agitator and the conveyor belt

Bedding tool "F" incl. worm conveyor (manual fill)

- Basic container: 160 litres
- Slurry scraper: working width 1450 mm
- Side brush ø 750 or 850 mm, 100 % PP, hydraulic adjustment by hydr. cylinder






Food turner

- Width 110 cm
- Pivot-mounted on both sides
- Cleaning lip behind the worm-type food turner

Manure scraper with double lip

- Width max. 130 cm, adjustable, height 35 cm
- On option: hydraulically adjustable side brush







Bedding tool "E" incl. parking stand

Manure scraper

Optimal claw health by clean slatted floors

Attachments tools - around the farmyard.

TUCHEL-TRAC®

The TUCHEL-TRAC TRIO simplifies your farm work:

Your advantages for farm maintenance & landscape conservation:

- Clean farm yards, parks, cemeteries, riding compounds, pavements...
- Easy cleaning of corners and hard-to-reach areas by using the side brush or radial brush
- Snow-free yard driveways, pavements and other paths and squares

Sweeping-machine

- Working width: 120 cm
- Brush ø 400 mm, 100 % PP-Bristles
- Hopper, mechanical emptying
- Hydraulic emptying / angling
- Side brush (hydraulic), 100% PP

Radial brush

Operating width ø 120 cm
Brush: 100 % PP





Weed brush

- ø 750 mm
- Hydraulically adjustable
- Incl. splash guardVarious brush types available

High dump bucket

- Width 1020 mm
- Volume 210 l
- Hydraulic dymping





Rubber blade

- Operating width 160 cm
- Hydraulically adjustable

Snow blade

- Operating width 125 cm
- Hydraulic angling, on option





Weed brush

High dump bucket

Rubber blade

Small - Compact - Flexible.

For the maintenance of stables & properties







Small, compact, flexible and fast, that's our new MINI 2. Standard equipment includes hydrostatic front-wheel drive. The rear steering axle of the MINI 2 enables a turning radius of just 490 mm. Thanks to the guick-hitch system, the mounting and dismounting of various tools is partycularly user-friendly. Thus, many jobs around your farm can be done comfortably and quickly.

The main features at a glance:

- Hour meter
- Splash-proof ignition lock
- Robust steering, mechanically via gear ring and steering linkage
- Quick-hitch (Exchange of tools from driver's position possible)
- Tool-less seat adjustment
- Easy accessible engine for maximum ease of maintenance
- Clearly arranged controls
- Steering wheel with integrated steering knob
- Ergonomically shaped foot pedal for the traction drive
- Self-tightening V-belt for the traction drive
- Comfortable getting on and dismounting from the vehicle

Options:

- Slurry scraper 105 cm, V-shaped, wear-resistant PU-double-lips (polyurethane)
- Slurry scraper 105 cm (as described above) incl. side brush ø 600 mm, 100% PP, hydr. swiveling, height is mechanically adjustable (only for H)
- Bedding tool, volume 48 litres, for materials such as: sawdust, straw meal, lime
- Fodder push blade / snow blade 135 cm, right and left swiveling, incl. wear-resistant clearing lip; to lay fodder and to clean the feed table simoultaneously, applicable

Technical data		MINI 2 M
Dimensions (without tool)	mm	830 x 1680 x 1260 (width x length x height)
Motor / Capacity		Briggs & Stratton Series 950E 4,9 kW (6,6 HP / 3600 rpm) E-Starter and reversing starter
Drive		hydrostatic front-wheel drive via V-belt
Lifting system		mechanical
Hydraulic connections		
Weight	kg	250
Turning radius (inside)	mm	490
Technical data		MINI 2 H
Dimensions (without tool)	mm	830 x 1680 x 1260 (width x length x height)
		Honda GXV 340

6,6 kW (9 HP / 3600 rpm) E-Starter and reversing starter

hydrostatic front-wheel drive via V-belt

hydraulic

280

490

kg

mm

1 x double-acting

(9,8 | / 180 bar)

also for snow clearance

Motor / Capacity

Lifting system

Hydraulic connections

Turning radius (inside)

Drive

Weight

- Fodder push blade / snow blade 135 cm (equipment as described above) incl. hydr. lateral adjustment (only for H)
- Radial brush 105 cm, 100% PP, hydraulic, clockwise / anti-clockwise rotation (only for H)
- Radial brush 105 cm (equipment as described above) incl. deflector plate, for a thorough cleaning of the feed alley (only for H)
- Weed brush Ø 750 mm, mechanical adjustment (only for H)



Parking brake

Clearly arranged controls



Ergonomically shaped foot pe-Weed brush Ø 750 mm dal for the traction drive

Pushing - Sweeping - Scraping!

For house & yard area

TUCHEL-TOOL FARM-CLEAN

TUCH





Handy, efficient and powerful!

A strong rod steering and big field tyres ensure a great performance. Basic equipment incl. hydraulic drive and hydraulic connections for further attachments, which can be tool-free mounted or dismounted.

Technical data	
Engine	Honda petrol engine, 5,5 HP
Wheel drive	hydraulic forward / backwards
Speed regulation steps	1 (option: infinitely variable speed)
Total width	680 mm (without attachment)
Hydraulic connections	1 x double-acting

Measurements and weights are approx. and non-binding.

Options

- Infinitely variable traction drive, up to 3,7 km/h
- Extra wide field tyres
- **Manure scraper**, V-shaped, 100 cm, type double-lip, incl. levelling, zinc-plated, with resistant diepothan-lips, ensures a simple and quick cleaning of slatted floors, even in narrow cow-houses
- Fodder blade, 110 cm angling right/left, incl. levelling, powder-coated, with wear-resistant clearing lip to distribute fodder and to clean the feed table simoultaneously
- **Snow blade**, 95 cm, height 40 cm, angling right/left, incl. resistant wear lip, levelling, powder-coated.
- Axial sweeper, 75 cm or 100 cm, hydraulic drive, brush Ø 320 mm, 100 % PP, powder-coated, angling right / left, incl. levelling
- Dirt collector, 75 cm or 100 cm, powder-coated, suitable for axial sweeping-machine, incl. scraper lip.
- **Radial sweeper**, ø 80 cm, 100 % PP, powder-coated, hydraulically driven, incl. right/left run.

SEITENKEHRBESEN S. PREISLISTE!





Double-lip manure scraper incl. levelling and interceptors



Fodder blade



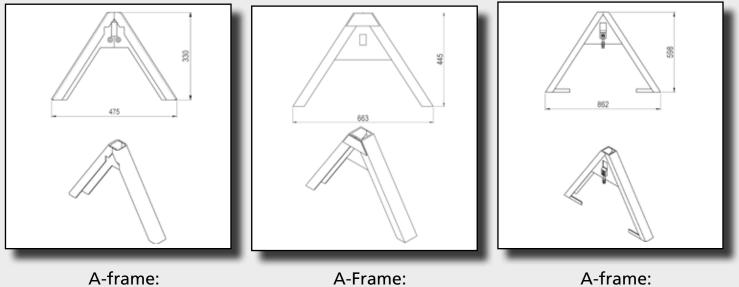
Hitch system and double-acting hydraulic connector (standard)



Height adjustable guiding-rod incl. forward/backwards gear

A-frame / Three-point linkage

A-frame acc. to ISO 11001-2

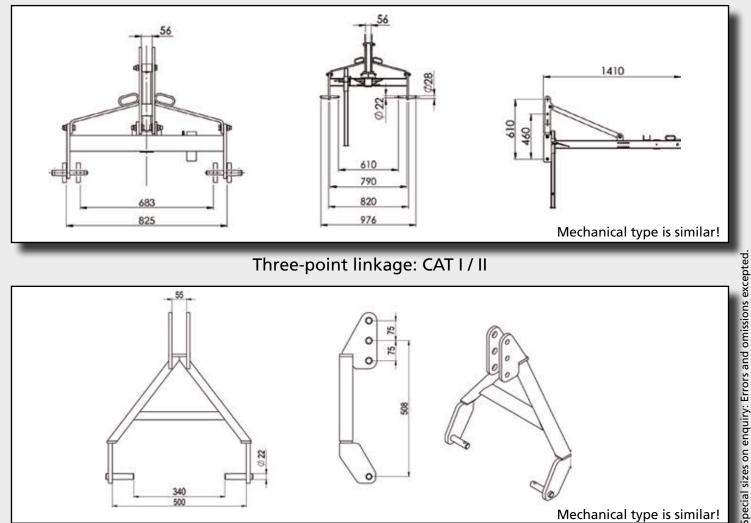


CAT Communal

A-Frame CAT 0



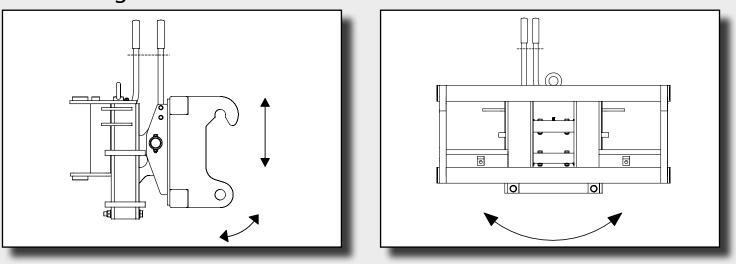
Three-point linkages acc. to DIN ISO 730-1



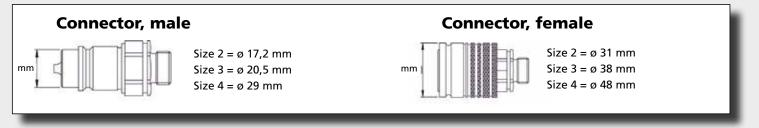
Three-point linkage: CAT I N

3D-levelling / Hydraulic connectors

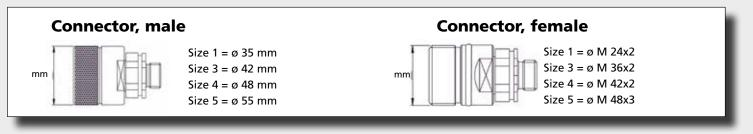
3D-levelling



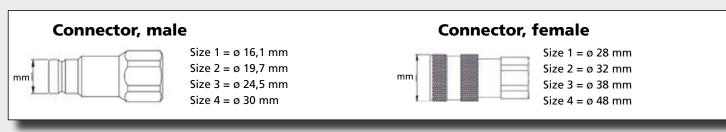
SVK-connector - (Size 3 = standard, further types on enquiry)




Screw coupling




Flat-Face connector - (non drip)




Brushes - Type overview




WaveLine




WaveLine with CrownLock




Beeline



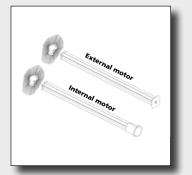
PP or PP / Wire




Snowline



Brush segments



Brush shaft for brush elements



brush segment



Export Sales Team

.....

k.kelsch@tuchel.com (+49) 05971 - 9675-39



Eckhard Rahe

e.rahe@tuchel.com (+49) 05971 9675-15 Mobile: (+49) 0151 65 87 37 13



Quality "made in Germany"!

Tuchel Maschinenbau GmbH – the inventor among the experts.

Again and again working machines and tools from TUCHEL set a new course in agriculture and construction business. In our modern manufacturing plant in Salzbergen our highly qualified personnel manufacture well over 3.000 machines per year. Our product range goes from road sweepers, snow blades and snow ploughs to hand-guided machinery and vehicles. Whether road sweepers, snow blades, handoperated machines or multifunctional all-wheel-drive vehicles: Tuchel counts on quality and only uses high-quality components, such as eg. motors from Sauer Danfoss. That's another good reason for making Tuchel to your reliable business partner! Ask for information now! +49 (0) 59 71 96 75-0



Tuchel usually delivers their machinery with standard hydraulic connectors. Special hydraulic connectors on demand, only! Measurements, weights and technical data are non-binding and prior to change.

